

Password Management Tools

Password Management Tools can be accessed by either:

Stalogin portal at https://stalogin.onelogin.com

Help Site at http://help.stateindustrial.com (& select Password Management link)

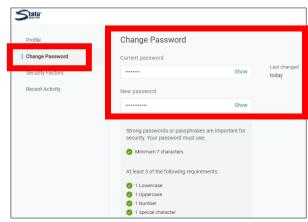
The Password Management Tool will assist you with:

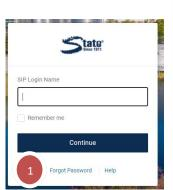
Change Password: (When you need to change your password)

Reset Password: (If you have forgotten your password and need to reset it to get in)
Unlock Account: (If your account has become locked due to to many invalid attempts)

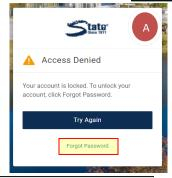
* These tools are available 24/7 and can be accessed in most browsers, including mobile devices for your convenience.

- Change Password [External]: (visit one of the above links)
 - Log into your StaLogin Account > Click on your name in the top right > Click "Profile"
 - Once on profile, choose "Change Password" > Here enter your old password, then the new one you want to change to. (Be sure to meet the password req's).
 - Update password on enrolled mobile devices.
- Change Password [Internal]:
 - o Connect to VPN
 - Use CTRL+ALT+DEL and choose "Change a Password"
 - Enter Old Password, New Password and Confirm.
 - o Lock and Unlock PC with your new Password.
 - Update password on enrolled mobile devices.
- Reset Password: (visit one of the above links)
 - On Login Page, Click "Forgot Password". (1)
 - Enter your login name for StaLogin > Authenticate using your previously chosen MFA method.
 - Once authenticated you will be given the option to change your password. (2)
 - As you choose your new password you will see the requirements turn green as they are met.
- Unlock Account: (visit one of the above links)
 - If account is locked, you will see the screenshot here. (A)
 - To unlock your account, Click Click "Forgot Password".
 - From here, follow the "Reset Password" Instructions above.









Date: 2/26/2021 Revision: 1.4